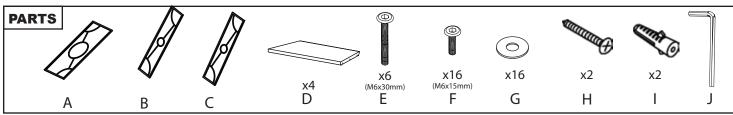
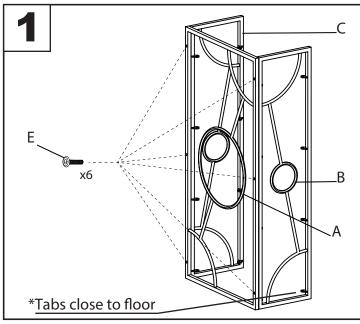
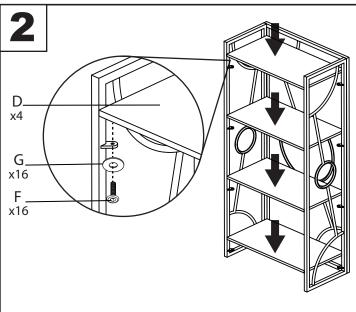
Constellation Bookshelf

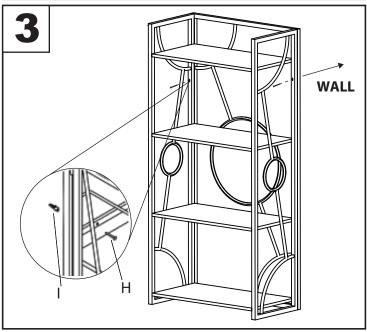
Part # OBC-Constellation XX+XX

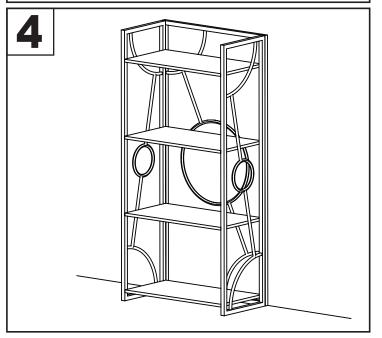
22-0408











MARNING: BOOKCASE

- Read all instructions carefully and completely before assembly and use. Retain for future reference.
- Avoid setting heavier items on the top shelvesMax weight limit 25lbs per shelf.

 Noon plastic base and arrell parts are a few shidren.

 Paris d.

 Paris d.
- Keep plastic bags and small parts away from children.
 For residential (non-commercial) use only.
- Max weight limit 250 lbs.
- Item must be anchored to the wall by the frame mounts.
- · DO NOT lean, hang, or sit on the product.

- Periodically check for loose hardware; retighten as necessary.
- DO NOT use product if any component becomes damaged.
- DO NOT stand on product. Use only for intended purpose.
- DO NOT put children or animals inside drawers (if applicable).
- DO NOT use power tools to assemble OR overtighten hardware.
- www.LumiSource.com